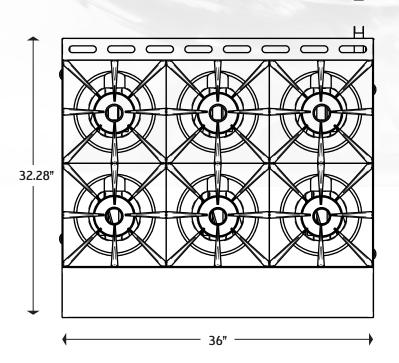
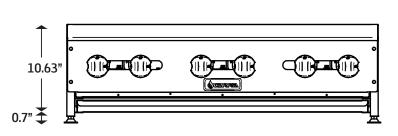
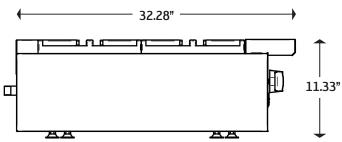


TECHNICAL DRAWINGS







SPECIFICATIONS

MODEL NUMBER	EXTERNAL DIMENSION (INCH)	NUMBER OF BURNERS	BTU'S Per Burner	TOTAL BTU	SHIPPING WEIGHT
SRHP-4-12	12" X 32.28" X 11.33"	2	30,000	60,000	84 LBS
SRHP-4-24	24" X 32.28" X 11.33"	4	30,000	120,000	132 LBS
SRHP-4-36	36" X 32.28" X 11.33"	6	30,000	180,000	187 LBS



Warranty: 12 months parts & labor.

SIERRA RANGE is a registered trademark of **MVP Group**. Specifications subject to change without notice.





PROJECT NAME:	
LOCATION:	
ITEM:	ату:
MODEL:	

SRHP SERIESTOP BURNER STOVES

With it's all-stainless steel interior and exterior construction, the SRHP Series has a powerful capacity of 30,000 BTU per burner. The hotplates feature a modern look and design, form and function fit for the most demanding kitchens at an affordable price. All with the ease of modular customization.



STANDARD FEATURES

- ALL NON-FERROUS STAINLESS STEEL CONSTRUCTION: INTERIOR, EXTERIOR, FRONT, SIDES, LANDING LEDGE AND VALVE CONTROLS
- HEAVY GAUGE WELDED FRONT FRAME
- ADJUSTABLE STEEL FEET
- HEAVY DUTY 12" X 12" CAST IRON TOP GRATES, REMOVABLE FOR EASY CLEANING, INDUSTRY STANDARD SIZE
- HEAT IS RADIATED UPGUARD
- COMPACT DESIGN FOR COUNTER TOP USE

- ONE STAINLESS STEEL NON-CLOG STANDING PILOT FOR EACH BURNER FOR INSTANT IGNITION
- PILOT SHIELD PROTECTS PILOT FROM SPILLS AND GREASE
- LIFT-OFF TOP PIECE CAST IRON BURNERS RATED AT 30,000 BTU/HR. EACH ONE
- SANITARY, FULLY ERGONOMIC EDGES
- FULL WIDTH REMOVABLE STAINLESS STEEL BOTTOM TRAY FOR EASY CLEANING
- STAINLESS STEEL BASE WITH ADJUSTABLE FEET

