

# **EST/EST-EXT**

Chemical Sanitizing Single Rack Dishwashers

### **FEATURES:**

- **ENERGY STAR® Approved.**
- 40 racks / 160 covers per hour.
- Economical to operate. Uses only **1.09** gallons of water per cycle.
- All Stainless Steel construction assures long life and years of trouble free operation.
- Top mounted controls include built-in chemical pumps and deliming system that assures proper chemical usage.
- Power drain saves space, eliminates noisy solenoid and external sump. Drains quickly.
- Available for straight or corner applications.
- Integrated scrap tray prevents food soil from entering drain system.
- Auto start/stop makes operation safe and easy.
- Unique sanitizing system provides instant sanitation and eliminates chlorine damage to the machine.
- Stainless Steel impeller offers extended life.
- Stainless Steel scrap tray, long lasting.
- Water inlet comes with built-in strainer, prevents debris from clogging the water valve.
- Dishmachine comes with 2 dishracks.

CONVERTIBLE CORNER TO STRAIGHT AND STRAIGHT TO CORNER.

## **Available Options**

- Solid/Powder Dual Bowl Dispenser
  Alternative cycle times
  72 Seonds
  - 2 Minutes
  - 3 Minutes
- The "TEMP-SURE" requires a seperate 208-240v 3 phase 40 amp power supply.
- Sanitizer Alarm
- Stainless Steel Dishtables
- Alternative Cycle Times
- Alternative Electrical Available
- Stainless Steel Scrap Trap in lieu of Poly Pro
- Slant shelf 21"X42"
- Extended height





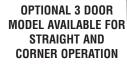








MODEL EST-AH-EXT (Tall) (20-1/2" DISH CLEARANCE)




**MODEL EST-AH** 



Power drain saves space, eliminates noisy solenoid and external sump. Drains quickly.



Unique sanitizing system sanitizer injector is located close to pump, allowing sanitizing to take place immediately. Strategic location eliminates chlorine damage to the machine.



Self cleaning pump screen eliminates operator error. Saves service calls.



Built-in "Poly Pro"™ scrap accumulator.

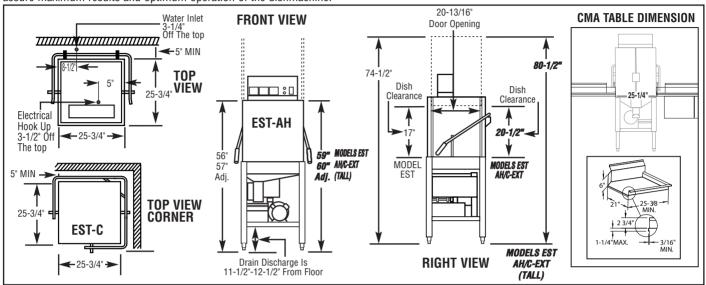


## **EST/EST-EXT**

Chemical Sanitizing Single Rack Dishwasher

#### **WARNINGS:**

- Plumbing connections must be made by a qualified service company who will comply with all available Federal, State, and Local Health, Plumbing and Safety codes.
- CMA recommends utilizing a water softening system to maintain water hardness measurements of 3.5 gpg (grains per gallon) or less. This will assure maximum results and optimum operation of the dishmachine.



#### Specifications:

MODEL EST	USA	METRIC		USA	METRIC
WATER CONSUMPTION			FRAME DIMENSIONS		
PER RACK	1.09 GAL.	(4.12L)	DEPTH	25-3/4"	(65.4cm)
PER HOUR	43.6 GPH	(165 L)	WIDTH	25-3/4"	(65.4cm)
WATER INLET	1/2"	(1.27cm)	HEIGHT	56"-57"	(142.2cm-144.8cm)
DRAIN	2"	(5.1cm)	STANDARD TABLE HEIGHT	34"	(86cm)
		(0.1011)	— EST MAXIMUM CLEARANCE HEIGHT		
OPERATING CYCLE			FOR DISHES	17"	(43.2cm)
WASH TIME - SEC.	53	53	EST-EXT MAXIMUM CLEARANCE HEIGHT		
RINSE TIME - SEC.	30	30	FOR DISHES	20-1/2"	(51.4cm)
DWELL	7	7			
TOTAL CYCLE	90	90	STANDARD DISHRACK	1	1
OPERATING CAPACITY			DIMENSIONS	19-3/4"X19-3/4"	(50X50cm)
RACKS PER HOUR	40	40	WASH PUMP MOTOR HP	1	1
WASH TANK CAPACITY	1.09 GAL.	(4.12 L)	ELECTRICAL RATING	VOLTS	AMPS
PUMP CAPACITY	52 GPM	(197 LPM)		115	16
OPERATING TEMPERATURE					
REQUIRED	120°F	(49°C)	SHIPPING WEIGHT		
RECOMMENDED	140°F	(60°C)	APPROXIMATE	273#	(124 kg)

## **Summary Specifications: Models EST/EST-EXT**

The Energy Mizer model EST low temperature, chemical sanitizing commercial dishwasher meets UL Electrical and ETL Sanitation (NSF Standard 3) standards WITHOUT the use of BOOSTER or TANK HEATERS. Model EST is constructed entirely of stainless steel. Each unit automatically washes, rinses and sanitizes food service utensils in standard 20" x 20" racks. Unit comes with upper and lower stainless steel wash arms. Note: This machine does not have built-in heaters, therefore produces no steam.

Available Models: EST-AH Straight (17" Maximum clearance height for dishes) EST-C Corner (17" Maximum clearance height for dishes)

■ EST-AH-EXT (Straight Extended Height) (20-1/2" Maximum clearance height for dishes) ■ EST-C-EXT (Corner Extended Height) (20-1/2" Maximum clearance height for dishes)

**Advisory:** CMA does NOT endorse "Tankless On-Demand" water heaters for use on CMA Dishmachine products. CMA DOES endorse, and highly recommends, the standard "tank" style water heaters, sized properly to handle each particular facility with their water heating requirements.









CMA Dishmachines 12700 Knott Street, Garden Grove CA 92841 • 800-854-6417 • 714-898-8781 • Fax: 714-895-2141 • www.cmadishmachines.com

CMA reserves the right to modify specifications or discontinue models without prior notification.

PN: 10122.50 © 11-2016 CMA, Inc.

